# duolingo for schools 101

**Duolingo for Schools** 



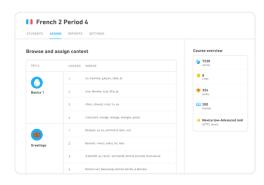
# getting started

#### free for your classroom!

An easy way to make language learning fun and personalized

**GET STARTED** 





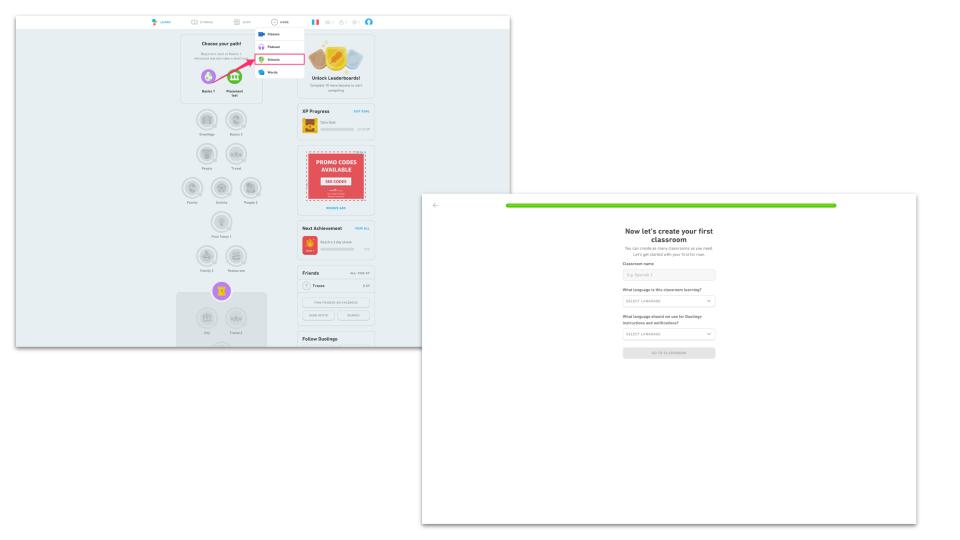
#### standards-aligned curriculum

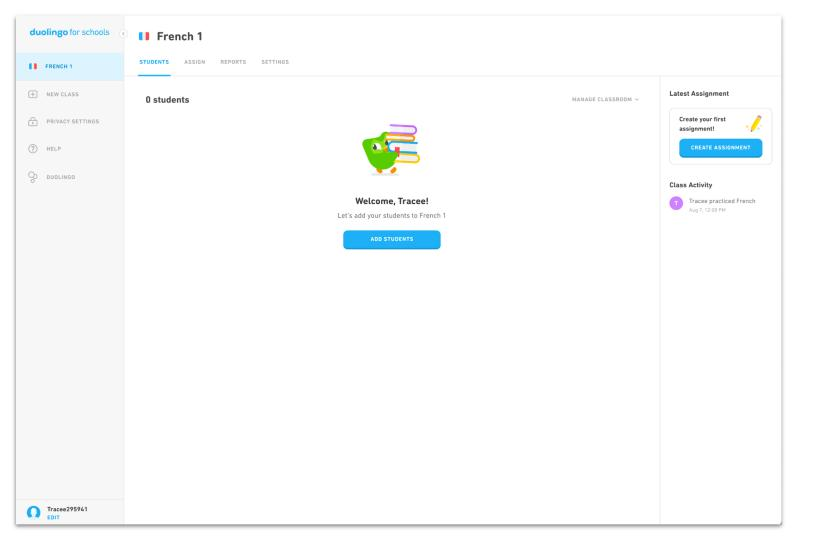
Duolingo for Schools applies both ACTFL and CEFR learning standards to Duolingo's extensive curriculum, allowing you to find content that meets your teaching needs.

#### fun, personalized assignments

Assignments leverage the best of Al and language science to adapt to the right level and pace for each




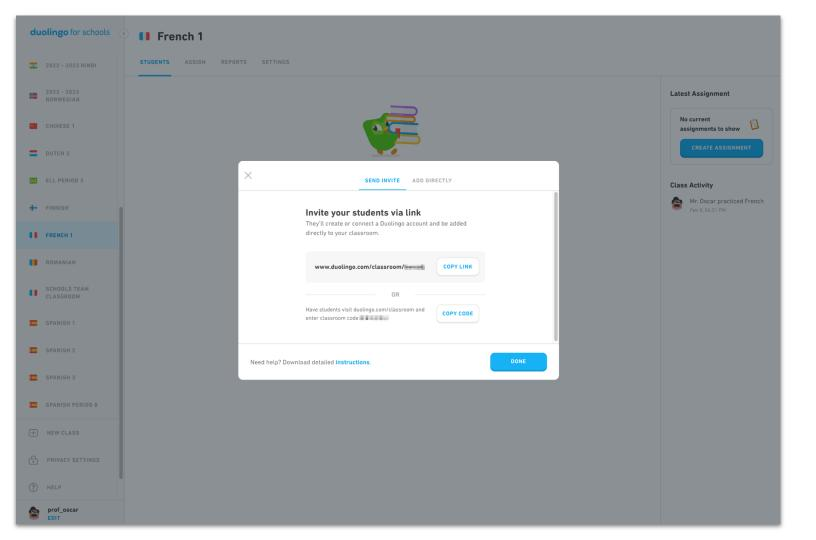


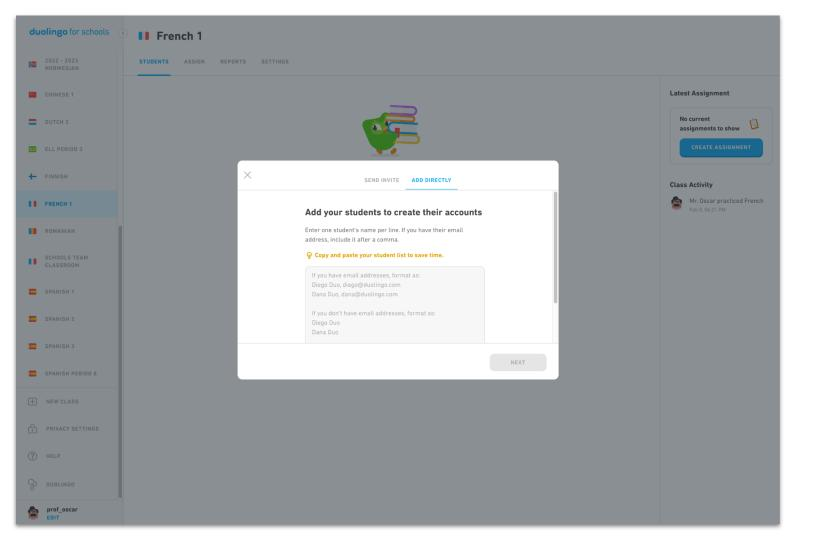


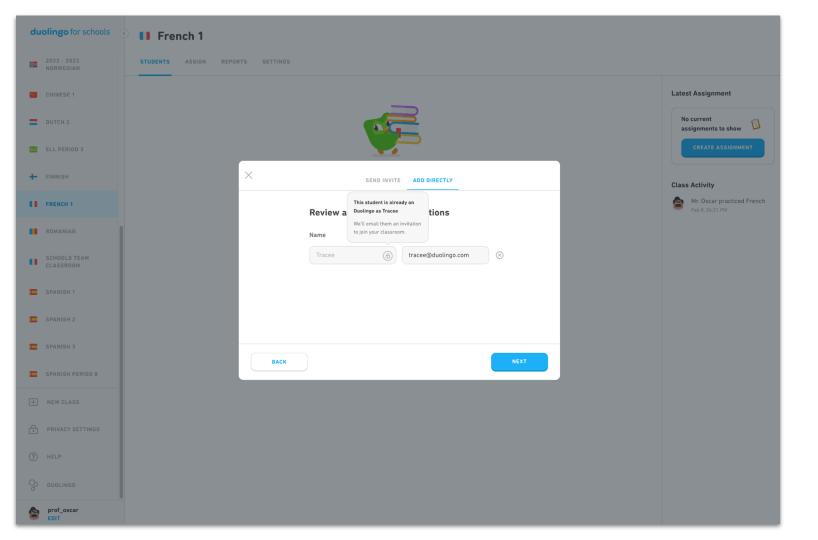
### students tab

Adding students



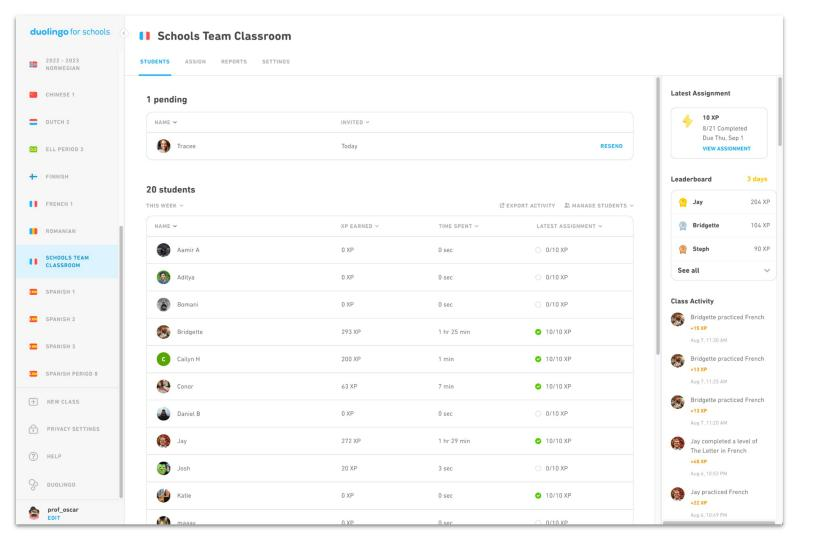


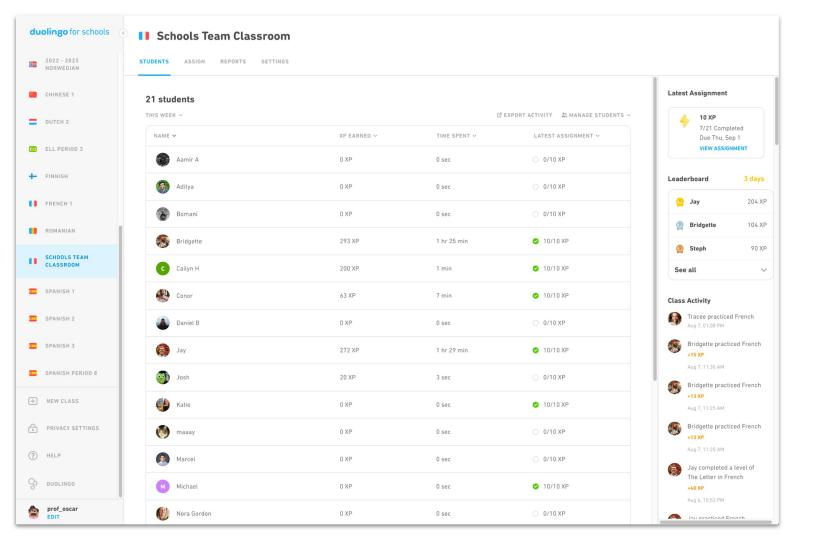


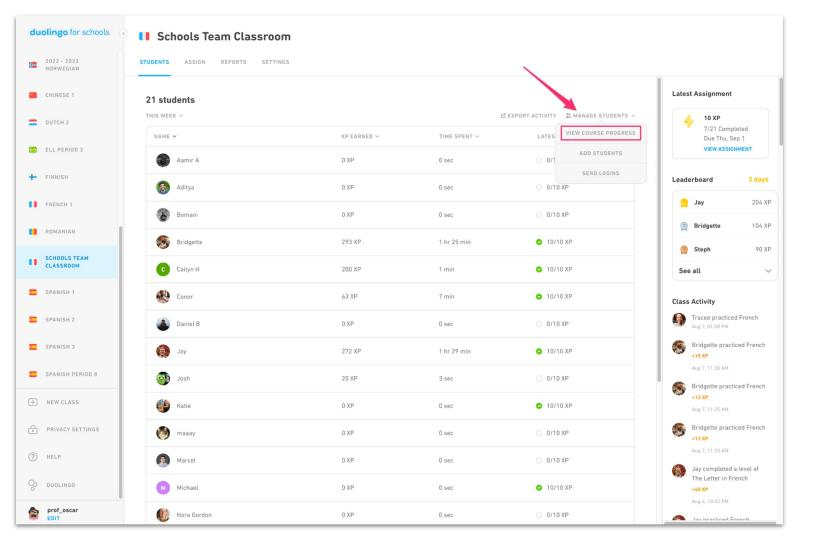


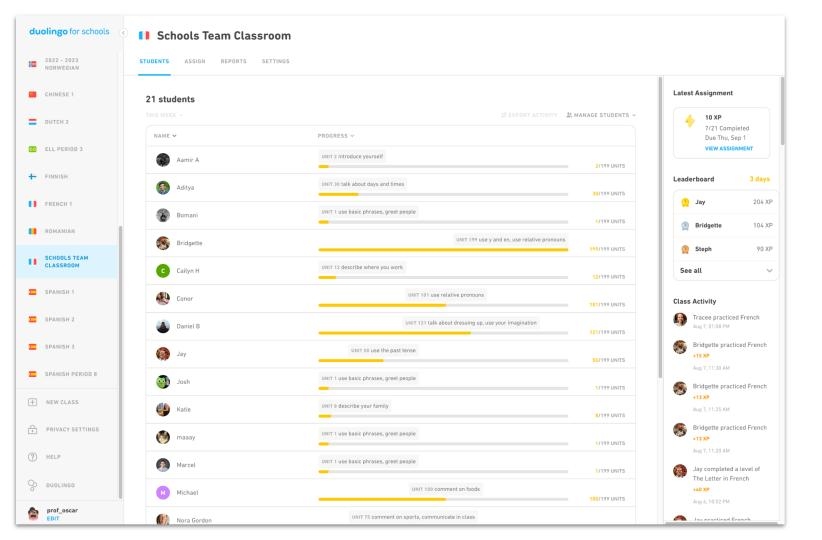
#### students tab

Viewing class information



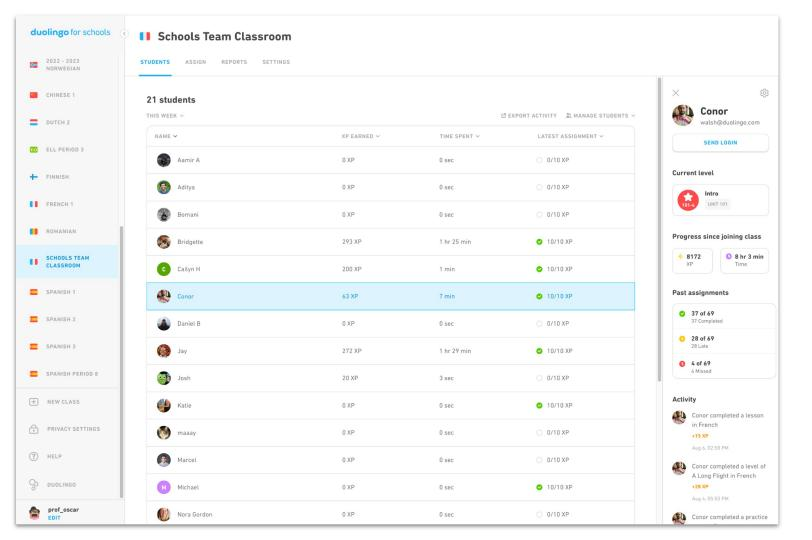


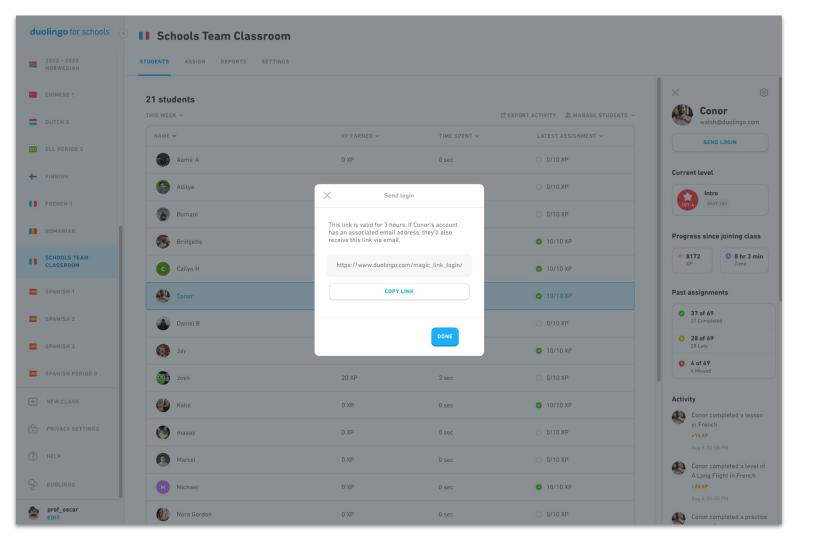





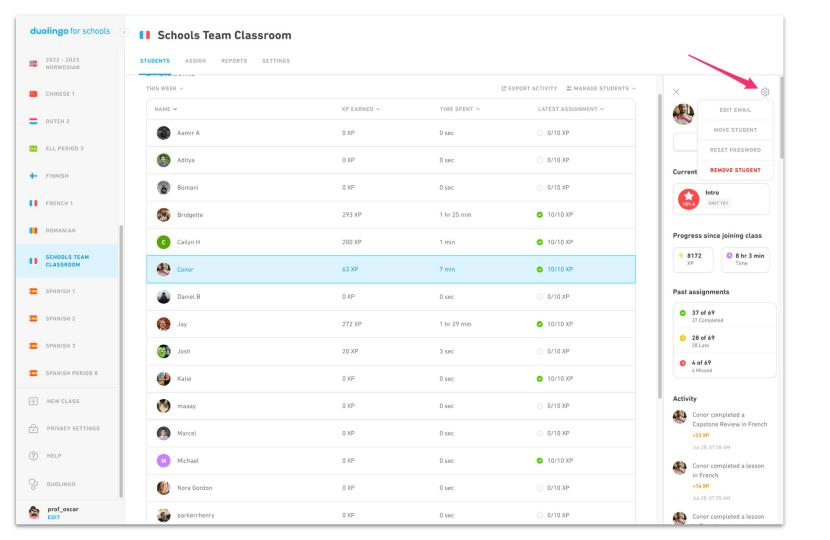
#### students tab

Viewing student information



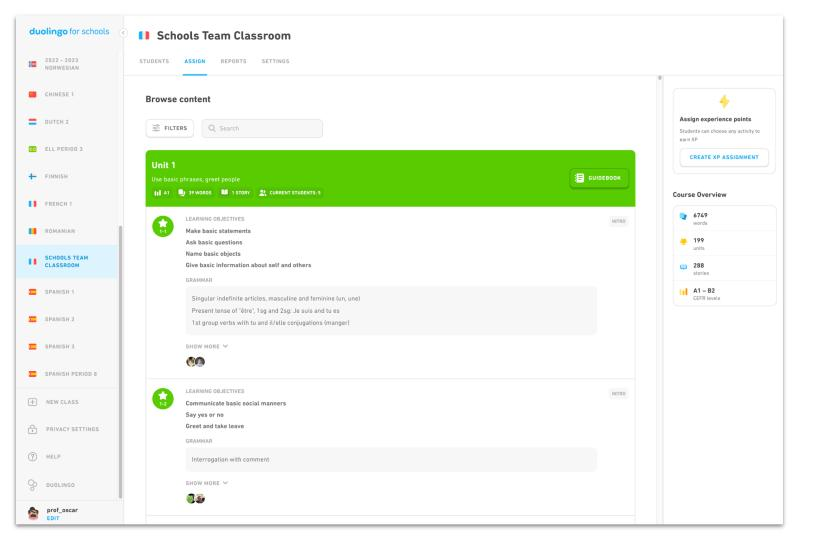


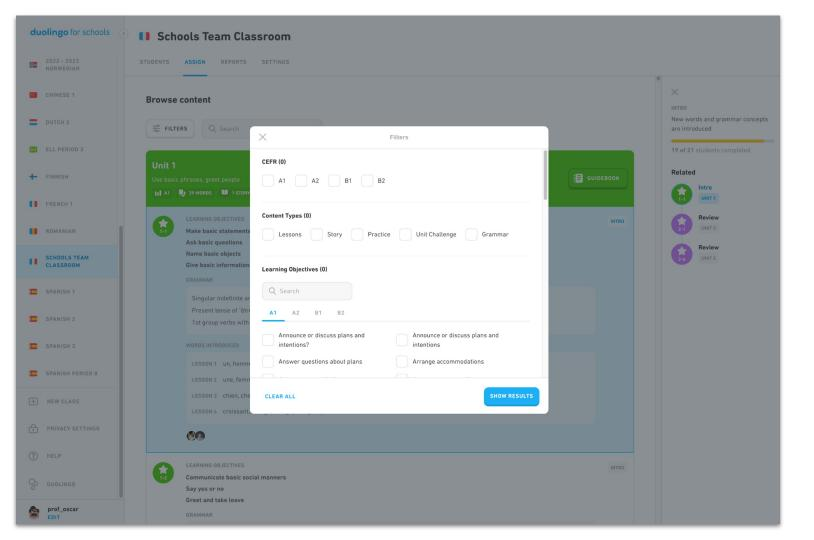


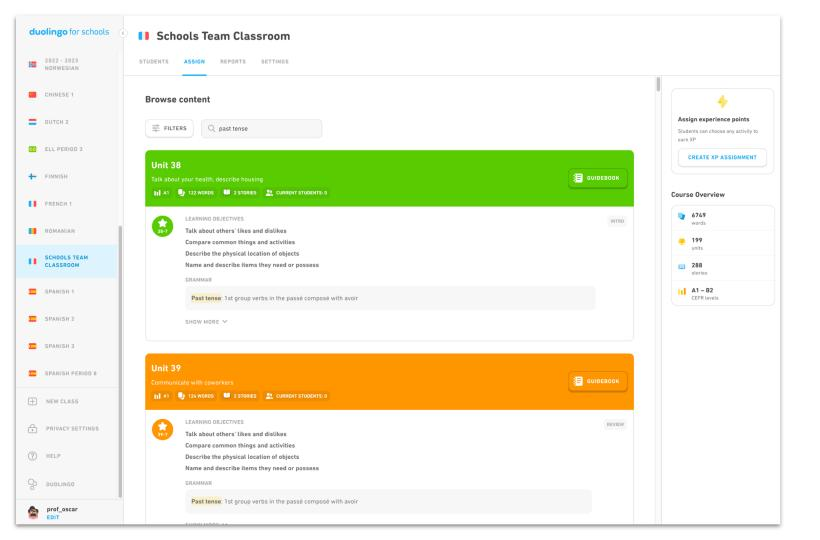



## assign tab

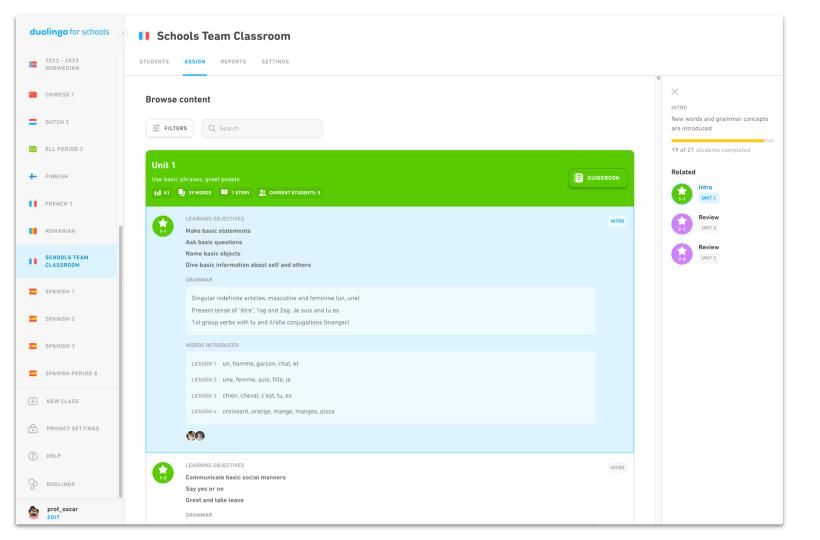
Searching and viewing course information

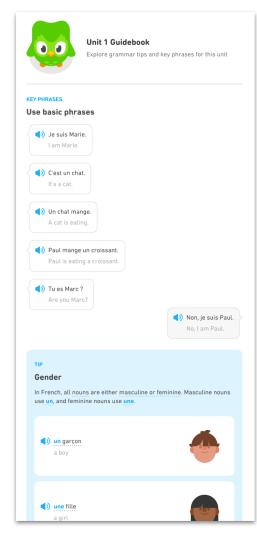








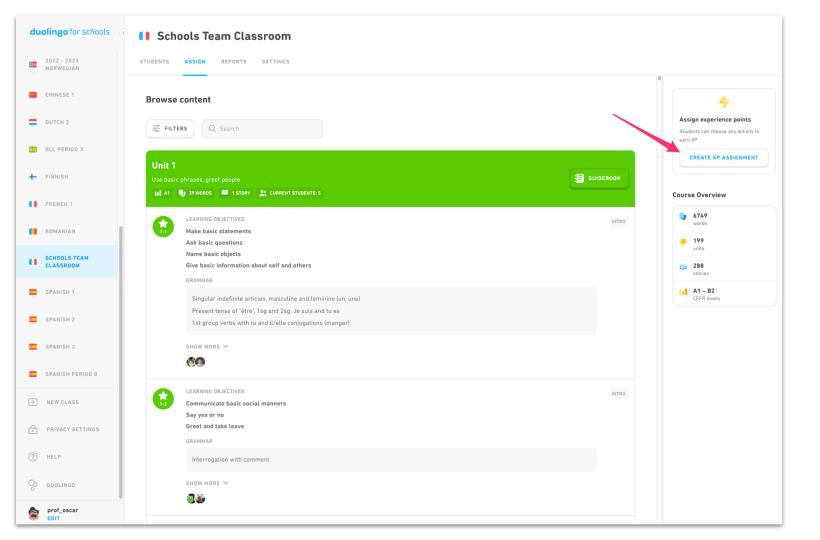


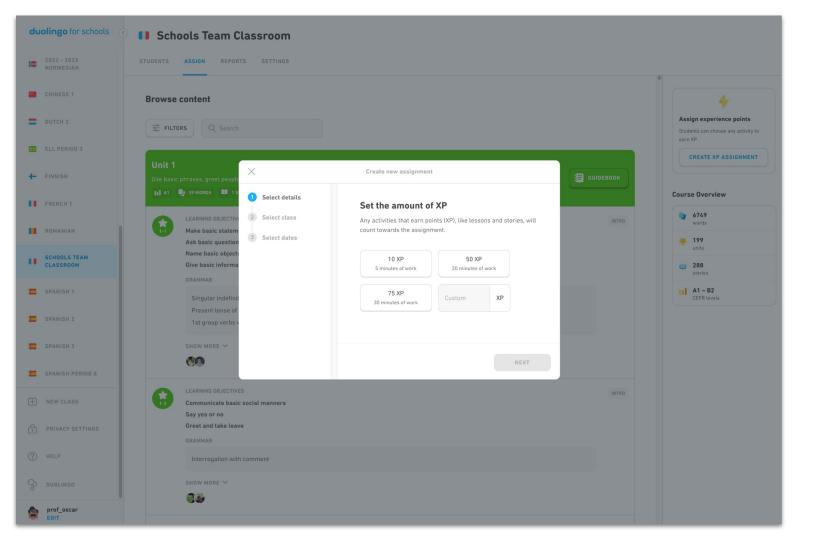


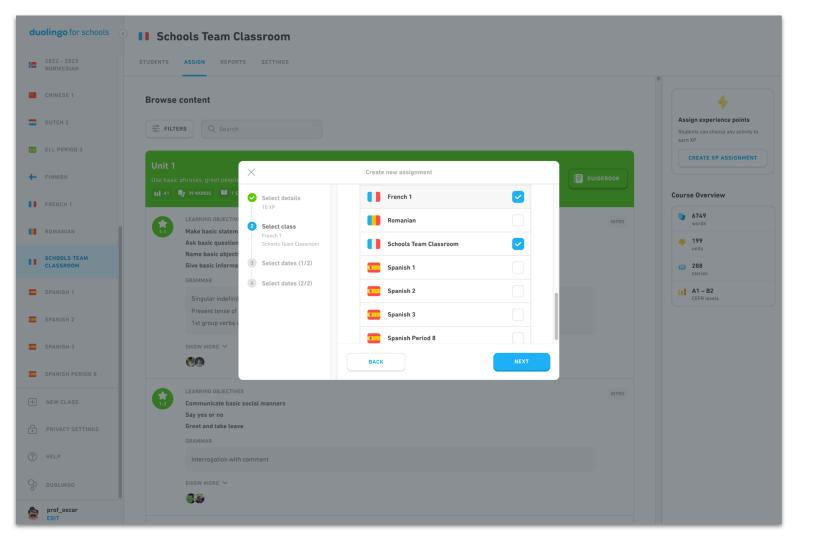


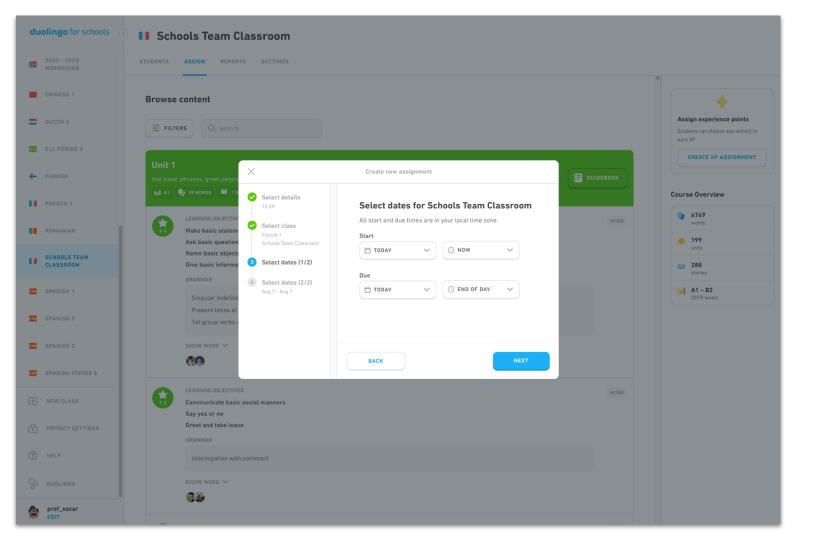
# assign tab

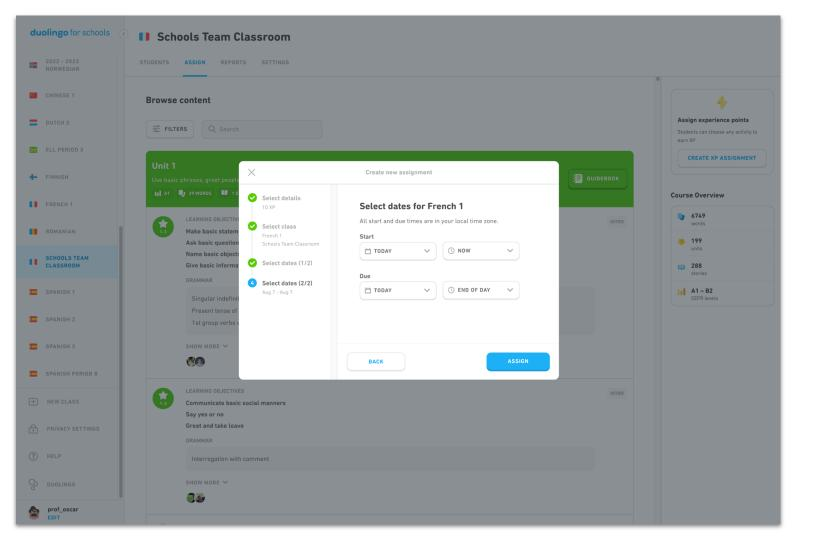
Creating XP assignments











# reports tab



French 1

STUDENTS ASSIGN

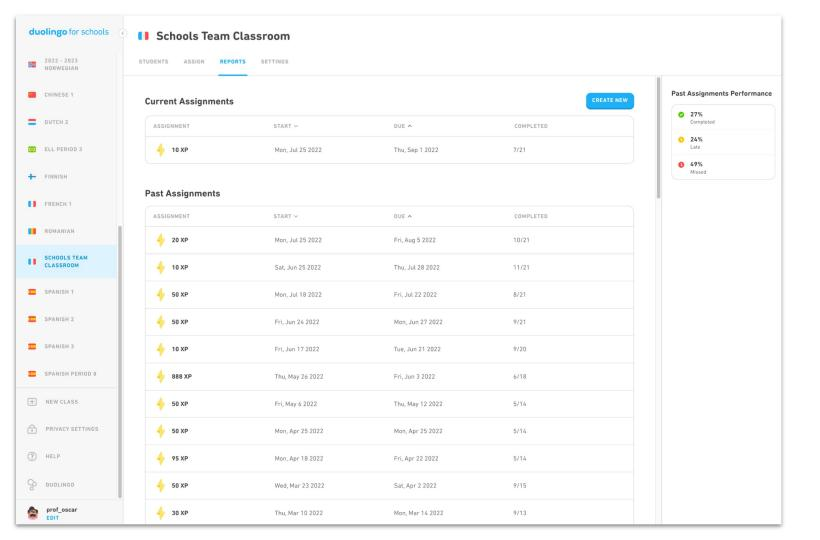
REPORTS SETTINGS

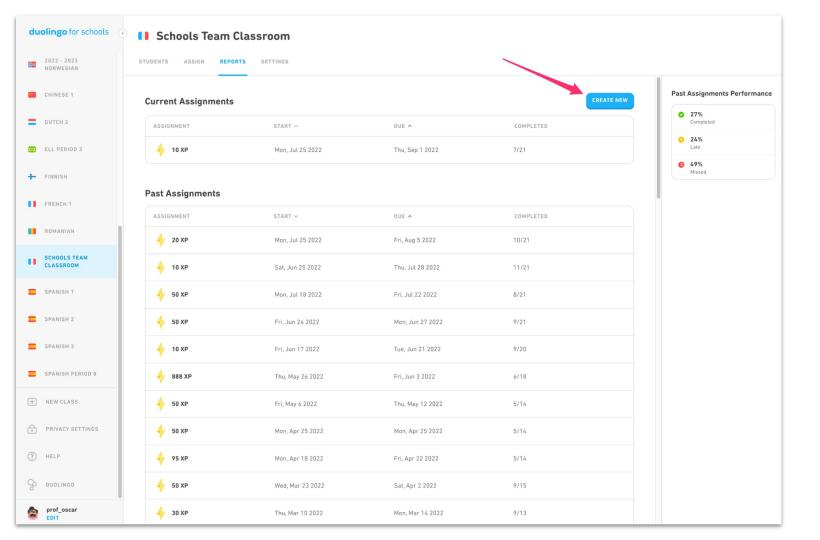


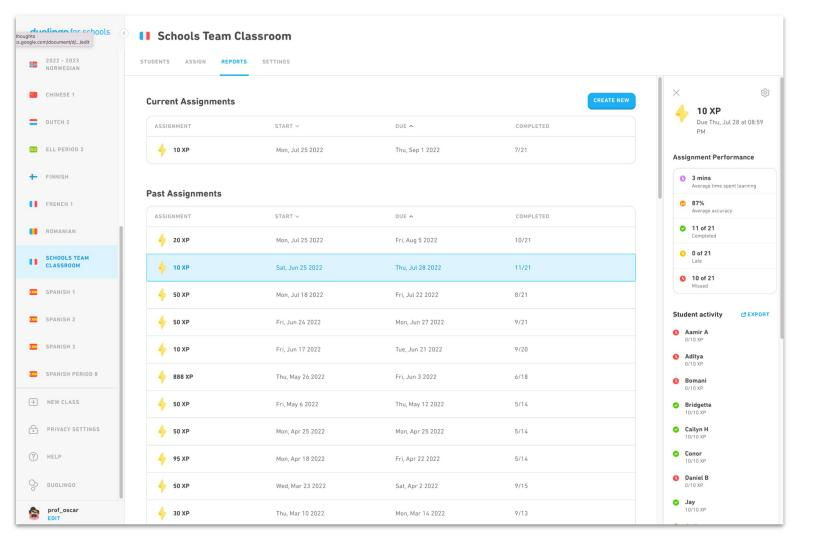
#### **Assignments**

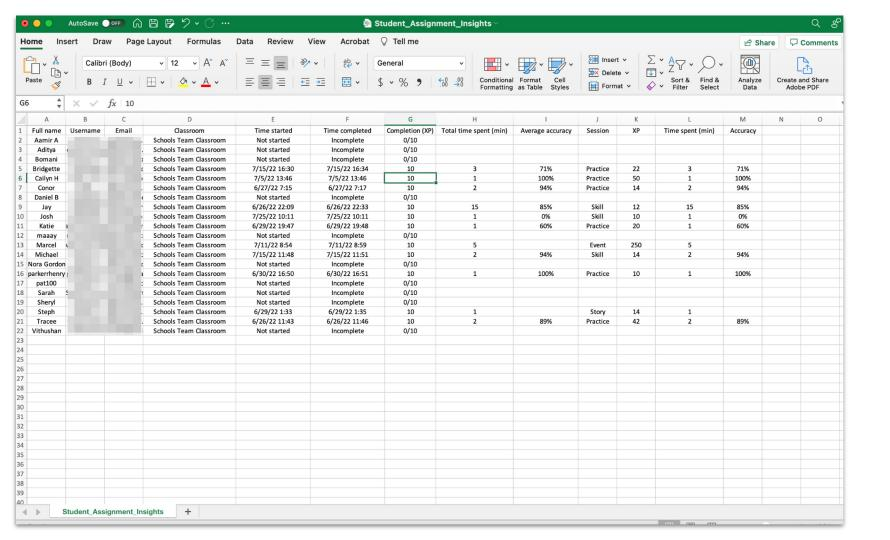
Create a new one or check out this course's assign page to get inspired.

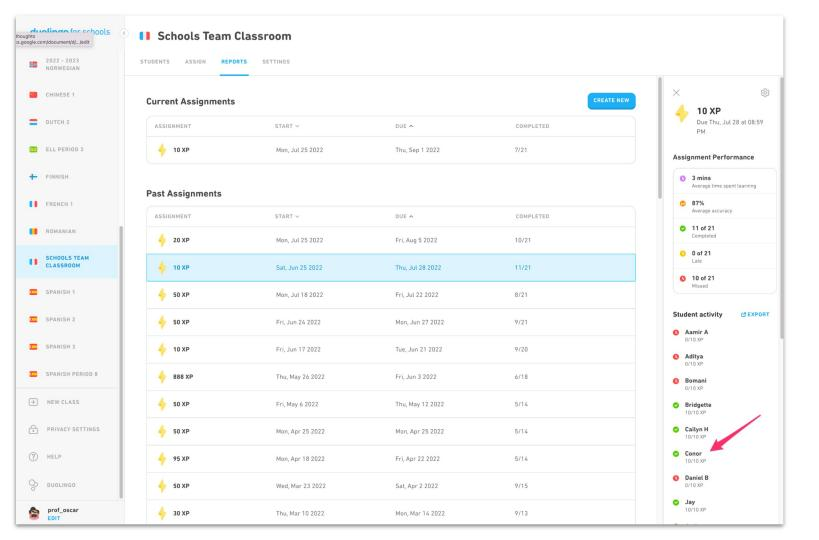
CREATE NEV

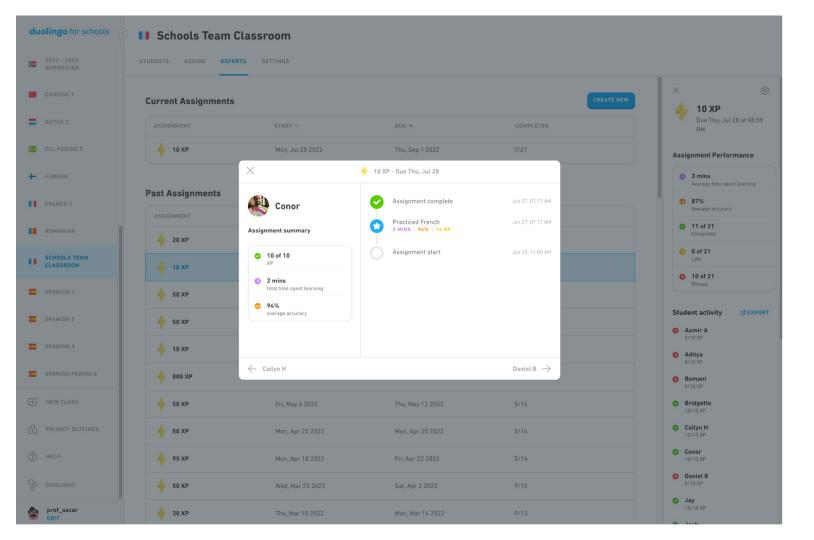






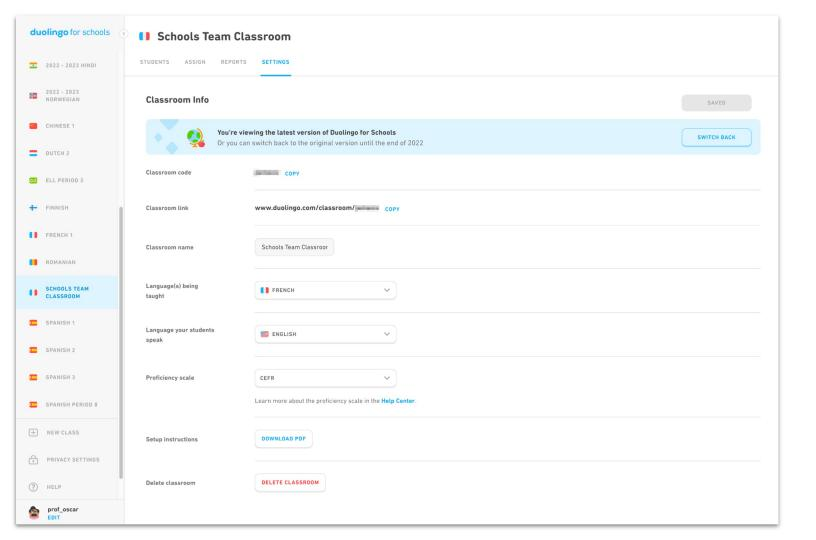






# settings

Classroom settings



Your **French** class is going to use Duolingo at school. These are the instructions to join **Schools Team Classroom**!

#### If you are on a computer, go here:

http://duolingo.com/o/

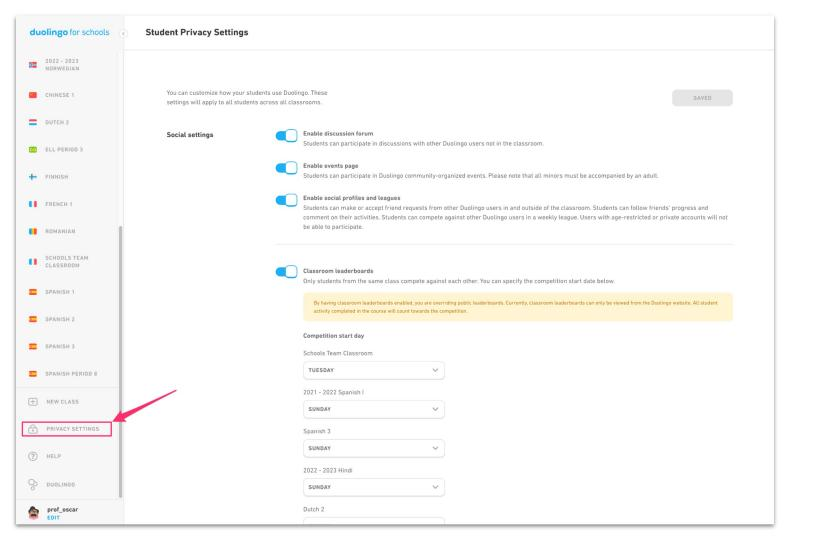
#### If you are on a smartphone or tablet:

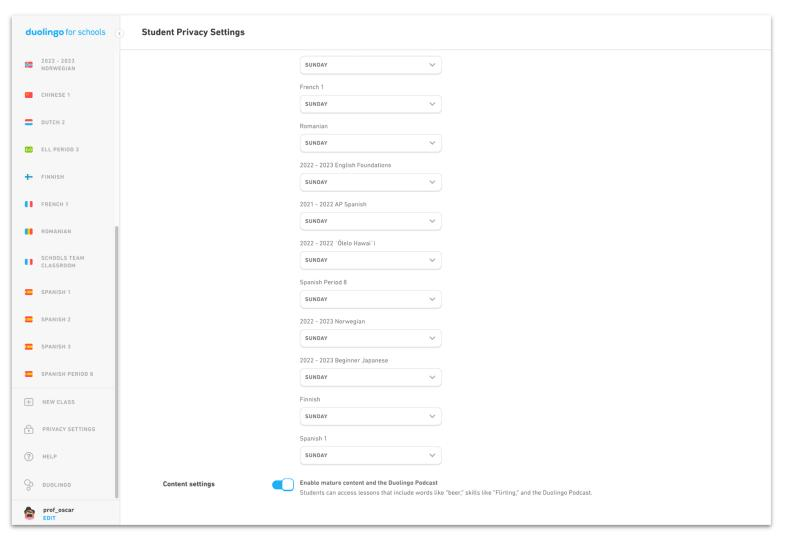
- 1. Download the **Duolingo** app and open it up.
- 2. Press Get Started. Then select French.
- 3. Set your Daily Goal and continue (you can change this later).
- 4. Create a Profile:
  - On Android, press the menu icon at the top right corner and press

    Create a Profile
  - On iOS, press **Profile** in the top left corner and press **Create a Profile**.
- 5. Type in your Name, Email and Password, then press Create.
- 6. Go to your **Profile** and press **Progress Sharing**.
- 7. Type in your Classroom Code:
- Press Join Class.

# settings

Privacy settings

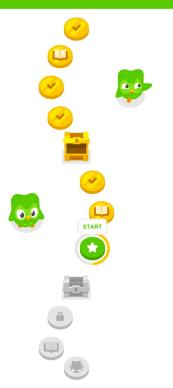




# the student experience



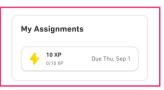
Use pronouns, use y and

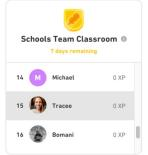






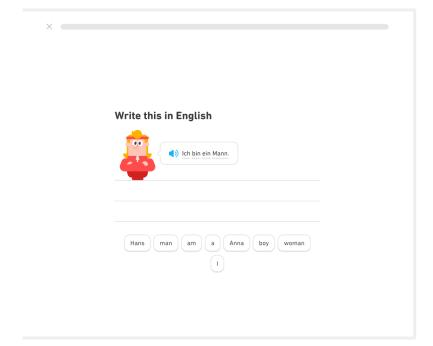




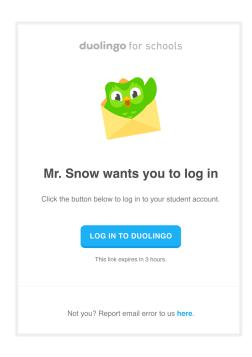


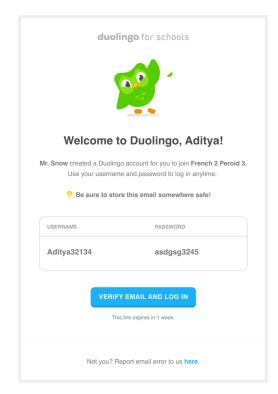


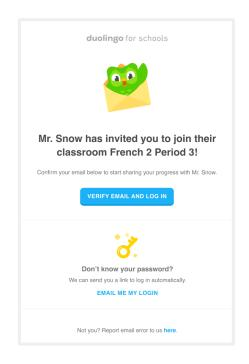




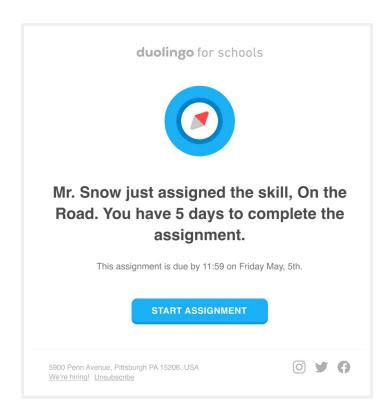
## Invitation emails

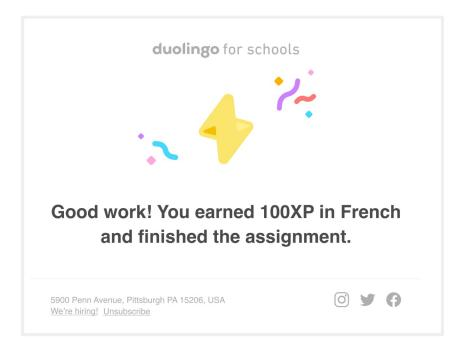






## Assignment emails



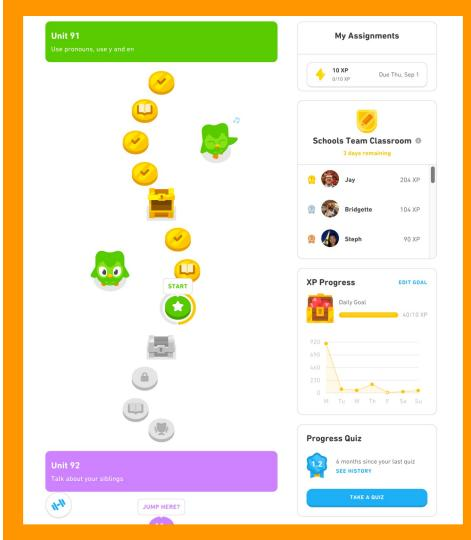


# perks for students

And teachers!

## Students have...

- → No ads
- → No hearts
- → Classroom leaderboards



## resources

#### quick ideas to use duolingo with your class



#### Assign as homework

You can assign specific skills or an XP goal for students to meet by practicing with any activity they choose.



#### Extra credit

Use XP assignments as extra credit to reward students for doing work on their own time.



#### Daily warm-up

Have students work on Duolingo at the start of class. Set a time or a specific goal to reach as they settle in.



#### Play as a group

Race against the clock to see who can get the most XP, or divide into teams for some friendly competition.



#### Use as a reinforcement

Early finishers or those who need extra help can keep going at their own pace on material that's at their level.



#### Present as a reward

Use "Duolingo time" as a reward... if you have students who have earned it!

#### Implement Duolingo in your classroom in just 5 days!

#### 01 Familiarize yourself with the platform

Visit schools.duolingo.com and login--you can use your personal account or use your school email to create a Schools-specific account. Next, create your classroom! Consider adding your email as a student, so that you can see the app through your students' eyes.

#### 02 Invite students to join your classroom

Add your students from your Duolingo for Schools teacher dashboard. Don't forget to print the PDF at the last step; it has all of your students' login information and instructions! Budget additional time as needed for this step, based on how many classes you teach.

#### **03** Sample a lesson with your students

Open the Duolingo for Schools student account that you created in step one.

Complete a think-aloud by modeling a lesson for your whole class to observe.

#### **04** Create classroom procedures

Work with your students to determine appropriate times for them to utilize the app on their own, such as when they finish their work or when they wait for class to begin.

#### **05** Extend students' learning outside of class

Provide structures or incentives for your students to utilize Duolingo for Schools outside of the classroom. Consider XP (experience) assignments, where students earn points based on participation, to encourage them to further their learning journeys. Just a few minutes a day will keep their skills fresh!





Duobingo: Find someone to write their name in a box that corresponds with something true about themselves. If you have a small group, consider allowing someone to write their name in more than one

Has never broken a bone	Has blue eyes Isabelle	Has lived in another country	Has a cat	Likes to eat pizza
Doesn't have any pets	Is learning more than one language on Duolingo	Shares the same birthday month as you	Their name or last name begins with the letter "A"	Has children
Once had braces on their teeth	Is left handed	00	Comes from a very large family	Has a dog
Has never visited a foreign country	Can play a musical instrument	Owns at least 10 pairs of shoes	Is wearing the color blue	Was born in a different state/province
Has at least 2 siblings	Has a Duolingo streak of more than 30 days	Is afraid of spiders	Wears jewelry every day	Has long hair

Summe

am learning

Casual

Currently, I have

70 XP (5 mins | day)

unlingo for schools

TOTAL MINUTES:

DUOLINGO PRACTICE ING

LISTENING NOTES

Episode title:

Using complete sentences, summarize what you heard in this podcast.

Words I learned in this podcast..

Before I listened to this podcast, I did not know that...

INED:



**Musical Translations** Write the chorus to your favorite song in the box on the left. Translate it in the box to the right! at words stay the same? What words



#### Desk slam!

For classrooms with a smartboard or projector:

- Split the class into teams; teams pick a name and choose who'll start as their "leader" (this can change every round).
- MC/teacher makes a scoreboard on the board.
- Run a Duolingo lesson on a projector, and have the teams SLAM their desks with their hands once they have a consensus on the answer. The consensus part is important!
- The team's leader dictates their answer, which the MC inputs into Duolingo. The MC double checks with the team before submitting.
- Give points, rotate leaders, repeat!

#### PROTIP

Turn off audio input unless you have an advanced/brave group!



#### **Bonfire**

Limited number of devices in the classroom? This works for groups and as a whole class:

- Have each group sit in a circle with one device.
- The student with the device reads or describes the question out loud.
- The group discusses and decides on a single answer.
- The person with the device enters the answer into Duolingo.
- When the group has chosen the correct answer, have the first student pass the device to the person next to them and do it again.

#### **PROTIP**

You can have small groups "race" to finish their lessons.



#### duolingo

#### Messenger

A competitive and exciting review activity for a skill that the class has completed together.

- Pre-select key sentences from a Duolingo skill and post them around the class/school so students need to physically move to read them.
- Students work in pairs or teams to complete a relay "race," where one team member goes to where the sentence is posted and runs back to their team's station where a "writer" transcribes the sentence, dictated by the messenger.
- The first team to report to the teacher with their full list of sentences, all accurately transcribed, wins!

#### PROTIF

Select your locations carefully, as this game might quickly turn into a lot of running around.



#### duolingo

#### Catch them all!

Let's go on a word collecting adventure!

- Prepare by opening the "assign" tab in your Duolingo for Schools classroom page.
- Find the skill you are working on and select 10 words for students to "hunt" as they go through that skill's exercises.
- When they spot one of the special words in a lesson, they should write the full sentence down. They might have to do several lessons.
- How many of the words can each student/ team "catch" within the time limit?

#### **PROTIP**

Change the game: groups can "claim" words they get to first.



### Join us on Facebook

https://www.facebook.com/groups/duolingoeducators

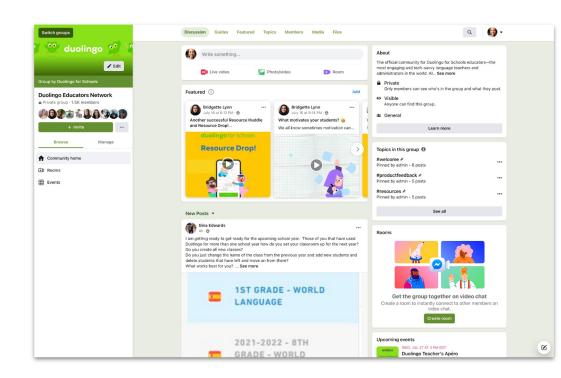
Collaborate with other educators and with the Duolingo for Schools team

Follow us on social

Twitter: @DuolingoSchools

Facebook: Duolingo for Schools

Instagram: @Duolingo4Schools



# questions?

Check out our Help Center for more information or to contact the team!



## Handy links

- schools.duolingo.com
- The Duolingo for Schools Help Center
  - Duolingo for Schools FAQs
  - Logging in and Managing Your Account
  - Managing Your Classroom(s)
  - Courses and Curricula
  - Assignments
  - Viewing Student Activity
  - Resources!
- <u>The Duolingo Help Center</u> (for students, or for your Duolingo account)

# theend